# Witness Match Game How to Tell Others About Jesus

Game cards
Game Strips
Instructions & Ideas

www.saltydiamonds.com

**Graphics by Print Shop** 



Read to someone sick





Play ball & tell about Jesus





A Mission Mate Hear & Do Game



How to Tell About Jesus

Graphics by Print Shop

www.saltydiamonds.com





Brush hair of older person



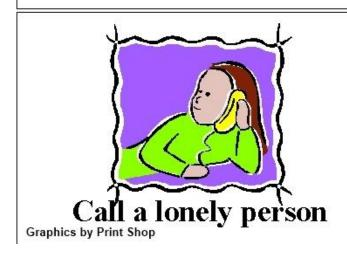
Write a letter



Visit a sick person













Tell a story about Jesus

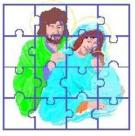
Sing a song about Jesus




Make and give a card



Make and give a puzzle







Take flowers to older person

www.saltydiamonds.com

## Tell a story about Jesus



Sing a song about Jesus



Make and give a card



Take flowers to old person



Read to someone sick



Tell a picture story



Make & play a sequence game



Visit & tell with family



Bring spend night friend to church



# Give food to needy



Brush hair of older person



Write a letter



Visit a sick person



Take trash for older person



Rake someone's leaves




Call a lonely person



Tell about Jesus' love



Make and give book



### Make and give a puzzle



Give a picture you made



Play ball & tell about Jesus



Tell gymnastic friends



Invite a friend to church



#### How to tell about Jesus Instruction sheet

One set of cards (23 cards & one name card) For younger children, reduce the number of cards (and strips, if using those). Choose the easiest cards for them.

23 strips

#### 6 ways to play

- 1. Pass out cards and ask who has the picture of someone who is (raking someone's leaves). Can he/she also tell that person (whose leaves are being raked) about Jesus?
- 2. Make a collage'. Talk about the pictures on the collage'.
- 3. Enlarge the pictures in the cards. Put them in a floor pocket game mat. Let child toss a bean bag and tell about the picture. Can then take the pictures and put them up on bulletin board to discuss or can make a large collage'.
- 4. Let child choose a card and tell how he can show and tell others about Jesus' love.
- 5. Put strips in a small bucket or other container. Children pick a strip & then find matching picture and tells what is on the card.
- 6. I've Got a Secret-Teacher picks a card, says "I've got a secret and I am going to let you guess what it is." Take a card from the deck of cards and gradually describe the picture allowing children to guess what the teacher is describing as a way to tell others. EXAMPLE: "I have a friend who doesn't know that Jesus loves her. I am going to tell my friend about Jesus. I getting a piece of paper and a pencil. (wait for children to guess what you are going to do). I am getting an envelope and a stamp. (wait for children to guess). I am writing. (guess). Answer, of course, is the card -Write a letter.

#### Two sets of cards

#### Multiple ways to play

- 1. Individual or group matching game
- 2. Concentration game
- 3. Treasure hunt-give child a card that he is to find the matching card. If you are industrious, you may give him clues or a map to follow. Can do this as a class and move from one treasure spot to another by clues or by map.
- 4. Innumerable other ways. See what you can think of & share it with me.

#### Hear & Do

Let children do one or more of the activities found in the pictures. EXAMPLE: Let them make a picture of Jesus or write the word Jesus in large letters. Then cut the picture or letters into puzzle pieces. Put the pieces in an envelope. Get them to tell you a specific person that they will give the puzzle to. Ask them to tell that person that Jesus loves them as they give them the puzzle.